

Center for Studying Disability Policy

Expanding Work-Based Learning and Transition Opportunities: Lessons from Vermont

August 24, 2021

Tools and Resources

Questions

Submit questions using the **Q&A** panel found in the lower right corner of your screen

Select All Panelists in the Ask: field

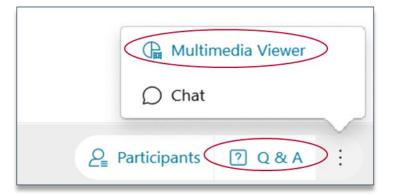
For technical assistance, send the **Host** a message with **Chat** or **Q&A**

Closed Captioning

Open the **Multimedia Viewer** panel found in the lower right corner of your screen

Meeting Materials

https://www.mathematica.org/events/expanding-work-basedlearning-and-transition-opportunities

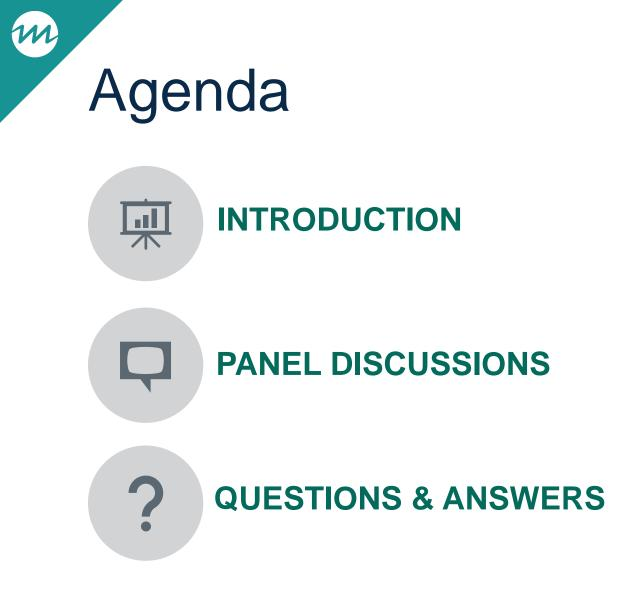


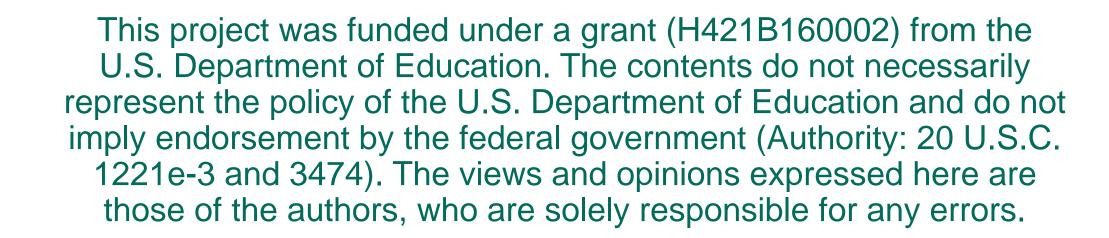
Q	Host Presenter Host & Presenter	
	All Panelists	
	Event Producer	
	Christal Stone Valenzano	
sk:	All Panelists	



Todd Honeycutt, Mathematica

Center for Studying Disability Policy





Linking Learning to Careers (LLC): Design and Evaluation Findings

Center for Studying Disability Policy

LLC funding and design

- / The Vermont Division of Vocational Rehabilitation (DVR) was one of five state vocational rehabilitation agencies to receive a five-year grant from the U.S. Department of Education's Rehabilitation Services Administration to implement and evaluate demonstration projects that offer work-based learning experiences (WBLEs) for students with disabilities.
- / DVR designed LLC to build on its core services for high school students.



Unpaid and paid WBLEs in integrated environments College exploration and coursework opportunities at the Community College of Vermont

Team-based guidance and support from DVR staff

Dedicated support for assistive technology

Additional transportation funding

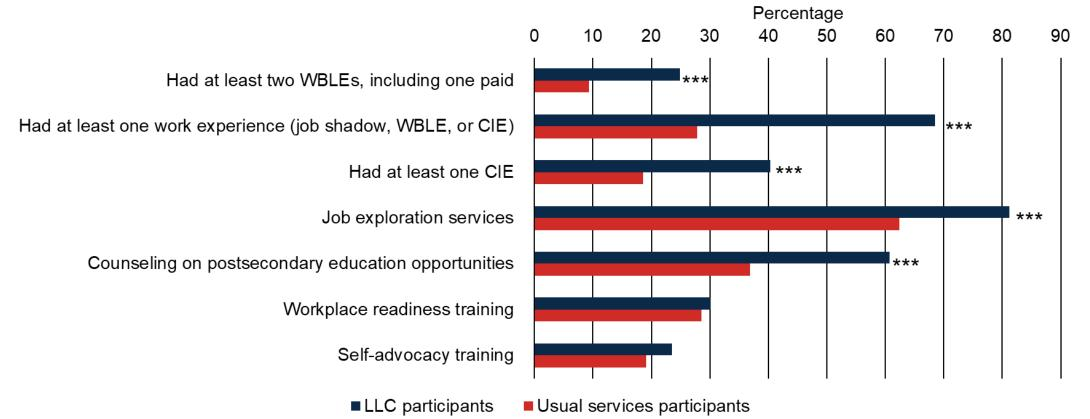
Evaluation design: Randomized controlled trial

- / From April 2017 to December 2018, LLC staff recruited 803 participants, assigning 413 youth to a treatment group with access to enhanced LLC services and 390 youth to a control group that could access usual transition services.
- / An implementation evaluation tracked outcomes for 18 months after enrollment.
- / An impact evaluation tracked outcomes for up to two years after enrollment.
- / Data sources included baseline and follow-up surveys of youth and families as well as administrative data from DVR, state unemployment insurance records, and National Student Clearinghouse data.

Key implementation evaluation findings

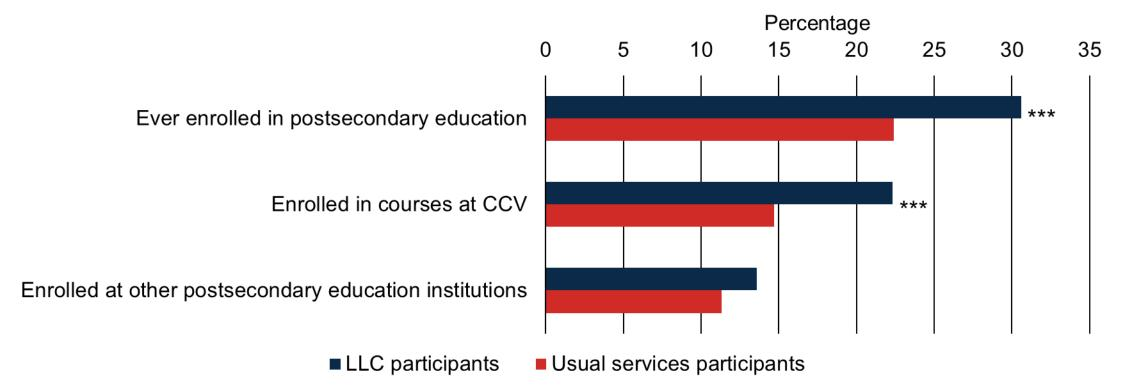
- / The students who enrolled in LLC had similar characteristics across the treatment and control groups.
- / Most LLC participants engaged in at least one WBLE.
- / Key LLC staff (transition counselors, career consultants, and youth employment specialists) were equally involved in engaging LLC participants.
- / About one in five participants used LLC's postsecondary education, assistive technology, or transportation services.
- / Most LLC participants (93 percent) applied for DVR services and had an open vocational rehabilitation case, as opposed to receiving services as a student without applying.

LLC had a large impact on service use, particularly services that LLC intended to offer



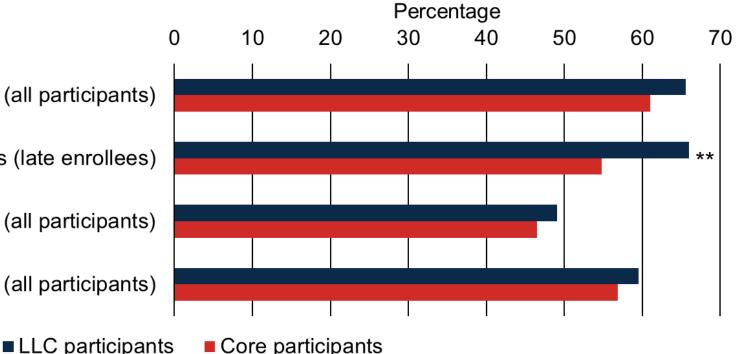
Source: DVR administrative data. Notes: N = 413 treatment group members and 390 control group members. */**/*** Impact estimate is significantly different from zero at the .10/.05/.01 levels, respectively. CIE=competitive, integrated employment.

LLC had a large positive impact on enrollment in postsecondary education



/ Source: National Student Clearinghouse data. Notes: N = 413 treatment group members and 390 control group members. */**/*** Impact estimate is significantly different from zero at the .10/.05/.01 levels, respectively. CCV = Community College of Vermont.

LLC affected employment outcomes for late enrollees, but not all participants



Had at least one quarter of earnings (all participants)

Had at least one quarter of earnings (late enrollees)

First four guarters after enrollment (all participants)

Second four quarters after enrollment (all participants)

Core participants

Source: DVR administrative data and Vermont unemployment insurance data. Notes: N = 339 treatment group members and 299 control group members that provided Social Security numbers at enrollment. */**/*** Impact estimate is significantly different from zero at the .10/.05/.01 levels, respectively.

Evaluation summary

/ The positive impacts on services and education were consistent with LLC logic model.

/ Lack of impacts on employment could be because:

- Many youth entered the program with work experience.
- Most youth did not graduate high school within 24 months after enrollment.
- DVR's usual services were particularly strong, or the LLC intervention was not sufficiently different from those usual services.

/ DVR can continue to track outcomes for participants.

Panel discussion: Using teams and ancillary services

- / Frank Martin, Mathematica (facilitator)
- / Richard Tulikangas, Vermont Division of Vocational Rehabilitation
- / Laurie Cook, Vermont Division of Vocational Rehabilitation
- / Elizabeth King, Community College of Vermont

Panel discussion: Perspectives from a program participant and VR counselor

- / Kathleen Feeney, Mathematica (facilitator)
- / Samantha Brennon, Vermont Division of Vocational Rehabilitation
- / Maegon Courville, Student

Panel discussion: Role of technical assistance

- / Frank Martin, Mathematica (facilitator)
- / Brian Guy, Vermont Division of Vocational Rehabilitation
- / Kelli Crane, Center for Transition and Career Innovation, University of Maryland



Center for Studying Disability Policy